
inventronics

OT FIT 36 /220-240/24 PC

CV Power supplies 24V with PC



Product family features

- 24 V constant output voltage
- SELV
- Wide Ta range -20 +50 °C
- Lifetime 50 000 h at tc max
- Dimming range: 3...100 % luminous flux
- Recommended to Use Trailing Edge dimmer

Product family benefits

- IP rating: IP20
- High efficiency
- Very stable output power
- High electronical reversible short-circuit, overload, overtemperature protection
- Independent installation possible



Areas of application

- Suitable for luminaires of protection classes I and II
- Hospitality decorative lighting, night light
- Restaurants decorative lighting
- Shops decorative lighting, shelf lighting
- Residential cove lighting, under cabinet lighting



Technical data

Electrical data

Nominal input voltage	220240 V
Mains frequency	50/60 HZ Hz
Input voltage AC	198264 V
Total harmonic distortion	< 15 %
Power factor λ	> 0.95
Efficiency in full-load	85 % ¹⁾
Device power loss	6.0 W ²⁾
Inrush current	< 25 A ³⁾
Max. ECG no. on circuit breaker 10 A (B)	21
Max. ECG no. on circuit breaker 16 A (B)	33
Surge capability (L/N-Ground)	2 kV
Surge capability (L-N)	1 kV
Nominal output voltage	24.2 V
Output ripple current (100 Hz)	5 %
Nominal output power	2.4236.3 W
Maximum output power	36.3 W ⁴⁾
Galvanic isolation	SELV

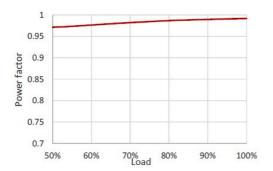
¹⁾ at 230 V, 50 Hz

²⁾ At Full load, 230 V, 50 Hz

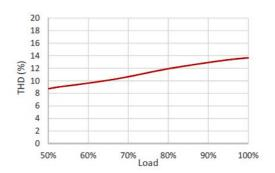
³⁾ t_{width} = 250 µs (measured at 50 % I_{peak}) 4) at steady state

inventronics

Typical Power Factor v Load



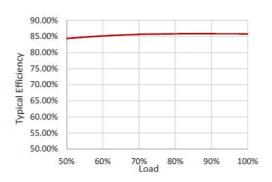
Typical THD v Load



OT FIT 36 220-240 24 PC Typical Power Factor vs. Load

OT FIT 36 220-240 24 PC Typical THD vs Load

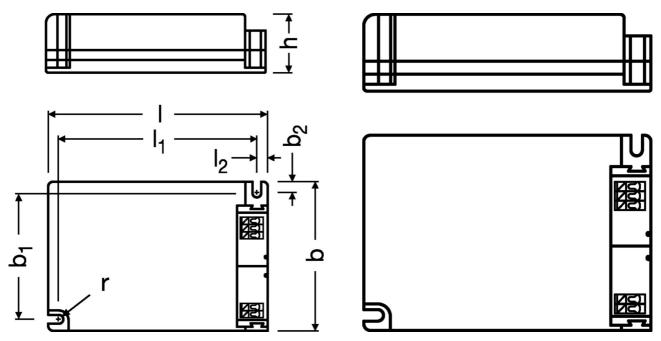
Typical Efficiency v Load 230 V 50 Hz



OT FIT 36 220-240 24 PC Typical Efficiency vs. Load

inventronics

Dimensions & weight



Length	103.0 mm
Width	67.0 mm
Height	29.5 mm
Mounting hole spacing, length	94.0 mm
Mounting hole spacing, width	58.0 mm
Cable cross-section, input side	0.51.5 mm²
Cable cross-section, output side	0.751.5 mm ²
Wire preparation length, input side	78 mm
Wire preparation length, output side	78 mm
Product weight	162.00 g

Colors & materials

Casing material	Plastic

Temperatures & operating conditions

Ambient temperature range	-20+50 °C
Maximum temperature at tc test point	80 °C
Max.housing temperature in case of fault	110 °C
Temperature range at storage	-2080 °C
Permitted rel. humidity during operation	585 % ¹⁾

¹⁾ Maximum 56 days/year at 85 %



Lifespan

ECG lifetime	50000 h
ECG illetime	50000 n

Capabilities

Dimmable	Yes
Dimming interface	Phase Cut
Dimming range	3100 %
Dimming method	PWM
Max. cable length to lamp/LED module	10 m ¹⁾
Suitable for fixtures with prot. class	1
Type of connection, input side	Terminal
Type of connection, output side	Terminal
Number of channels	1
Overheating protection	Yes
Overload protection	Yes
Short-circuit protection	Yes
No-load proof	Yes

¹⁾ Output wires must be routed as close as possible to each other



Programming

Tuner4TRONIC No	Tuner4TRONIC	No
-----------------	--------------	----

Certificates & standards

Approval marks – approval	CE / ENEC / CCC / RCM / UKCA / EAC / SELV / CB			
Standards	Acc. to EN 55015 / Acc. to EN 60598-1 / Acc. to EN 61347-1 / Acc. to EN 61347-2-13 / Acc. to EN 61547 / Acc. to EN 62384 / CISPR 15/EN 55015			
Type of protection	IP20			
Protection class	II			

Logistical data

Commodity code	85044083900

Environmental information

Information according Art. 33 of EU Regulation (EC) 1907/2006 (REACh)					
Date of Declaration 24-03-2024					
Primary Article Identifier	4062172237390				
Declaration No. in SCIP database In work					



Download Data

File					
Certificates	PDF	►CB certificate OT FIT 24V PC			
Certificates	PDF	►ENEC OT FIT 24V			
Certificates	PDF	►CCC certificate of OT FIT 36W free-standing			
Certificates	PDF	►CCC certificate of OT FIT 36W free-standing			
Mandatory Publications	PDF	►OT FIT 24 PC 4281858 02 280523			
Mandatory Publications	PDF	►OT constant current EAC DE PA01 B 34987 21 071221			
Mandatory Publications	PDF	►OT FIT 24 PC UKDoC 4208755 01 240823			
User instruction	PDF	►OPTOTRONIC LED Power Supply			

Ecodesign regulation information:

Intended for use with LED modules.

The forward voltage of the LED light source shall be within the defined operating window of the control gear in all operating conditions including dimming if applicable.

Separate control gear and light sources must be disposed of at certified disposal companies in accordance with Directive 2012/19/EU (WEEE) in the EU and with Waste Electrical and Electronic Equipment (WEEE) Regulations 2013 in the UK. For this purpose, collection points for recycling centres and take-back systems (CRSO) are available from retailers or private disposal companies, which accept separate control gear and light sources free of charge. In this way, raw materials are conserved and materials are recycled.



Logistical Data

Product code	Product description	Packaging unit (Pieces/Unit)	Dimensions (length x width x height)	Volume	Gross weight
4062172237390	OT FIT 36 /220-240/24 PC	Shipping carton box 30 Pieces	355 x 225 x 130 mm	10.38 dm³	5302.00 g

The mentioned product code describes the smallest quantity unit which can be ordered. One shipping unit can contain one or more single products. When placing an order, for the quantity please enter single or multiples of a shipping unit

Disclaimer

Subject to change without notice. Errors and omission excepted. Always make sure to use the most recent release.

Accessories Optional

Product description	Accessory name	Accessory code
OT FIT 36 /220-240/24 PC	OT CABLE CLAMP B-STYLE	►4052899077881